## CORRECTION Open Access

## Correction: Lipid profiles in patients with juvenile idiopathic arthritis: a systematic literature review and meta-analysis

Wen-Jia Zhao<sup>1</sup>, Jiang-Hong Deng<sup>1</sup> and Cai-Feng Li<sup>1\*</sup>

Correction: Lipids in Health and Disease 22, 136 (2023) https://doi.org/10.1186/s12944-023-01885-1

Following publication of the original article [1], the authors noticed that all figures 1, 2, 3, 4, 5, 6, 7, 8, 9, 10, 11, 12, 13 and 14 were missing due to typesetting mistake. The figures are as follows:

Published online: 08 September 2023

## Reference

 Zhao WJ, Deng JH, Li CF. Lipid profiles in patients with juvenile idiopathic arthritis: a systematic literature review and meta-analysis. Lipids Health Dis. 2023;22:136. https://doi.org/10.1186/s12944-023-01885-1.

The original article can be found online at https://doi.org/10.1186/s12944-023-01885-1.

\*Correspondence:

Cai-Feng Li

caifeng\_li@yeah.net

<sup>1</sup> Department of Rheumatology, Beijing Children's Hospital, National Center for Children's Health, Capital Medical University, Nan Li Shi Road No. 56, Beijing 100045, China



© The Author(s) 2023. **Open Access** This article is licensed under a Creative Commons Attribution 4.0 International License, which permits use, sharing, adaptation, distribution and reproduction in any medium or format, as long as you give appropriate credit to the original author(s) and the source, provide a link to the Creative Commons licence, and indicate if changes were made. The images or other third party material in this article are included in the article's Creative Commons licence, unless indicated otherwise in a credit line to the material. If material is not included in the article's Creative Commons licence and your intended use is not permitted by statutory regulation or exceeds the permitted use, you will need to obtain permission directly from the copyright holder. To view a copy of this licence, visit http://creativeccommons.org/licenses/by/4.0/. The Creative Commons Public Domain Dedication waiver (http://creativecommons.org/publicdomain/zero/1.0/) applies to the data made available in this article, unless otherwise stated in a credit line to the data.

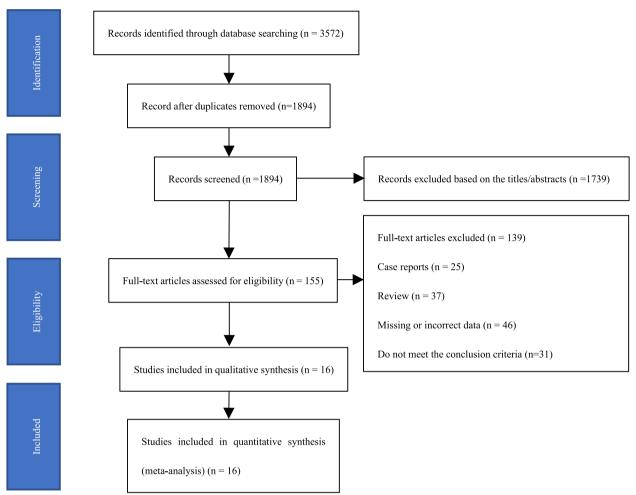


Fig. 1 Processing of the studies extracted for meta-analysis

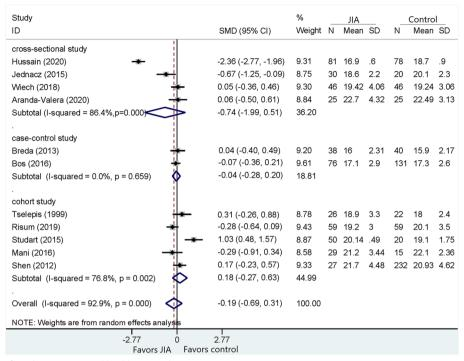


Fig. 2 Comparison of MBI between JIA and healthy controls

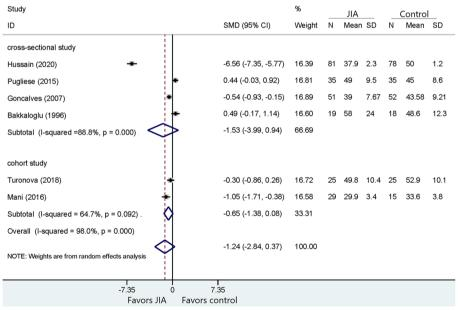


Fig. 3 Comparison of HDL between JIA patients and healthy controls

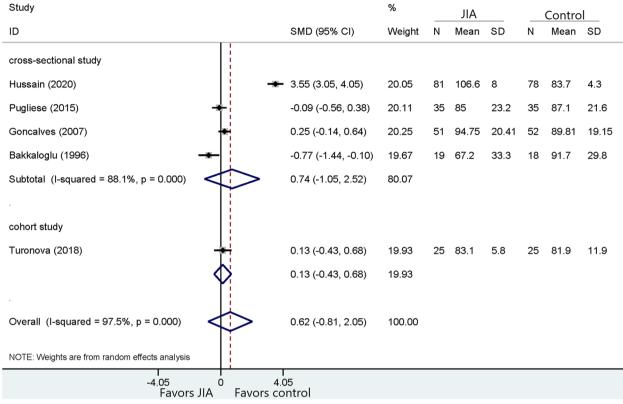


Fig. 4 Comparison of LDL between JIA patients and healthy controls

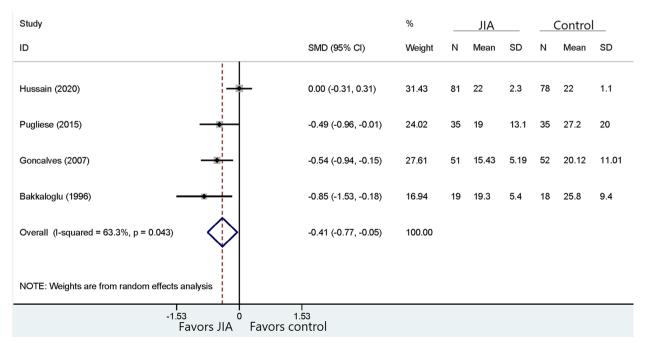


Fig. 5 Comparison of VLDL between JIA and healthy controls

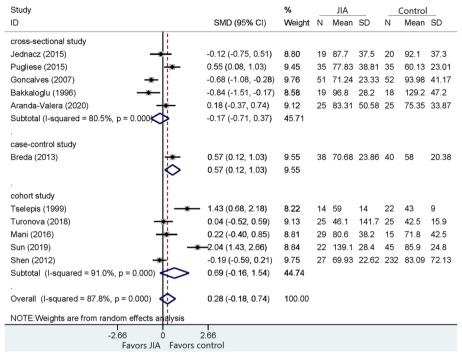


Fig. 6 Comparison of TG between JIA and healthy controls

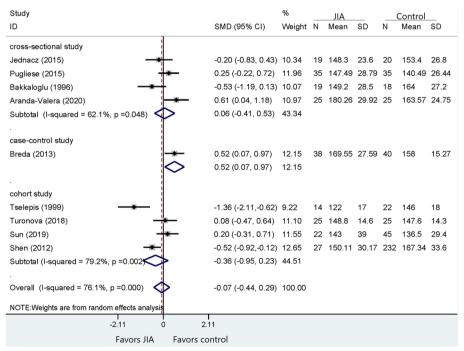


Fig. 7 Comparison of TC between JIA patients and healthy controls

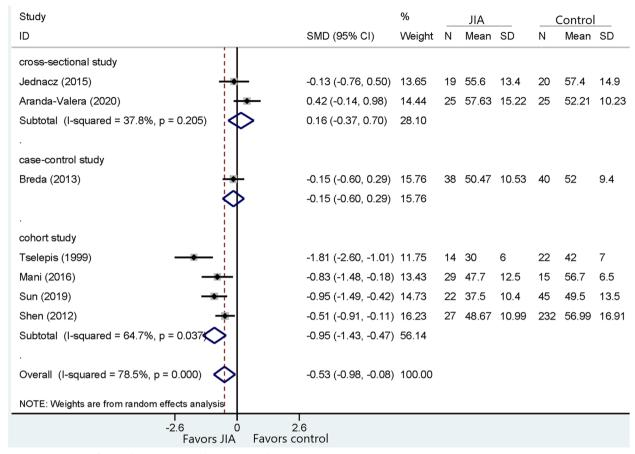


Fig. 8 Comparison of HDL-C between JIA and healthy controls

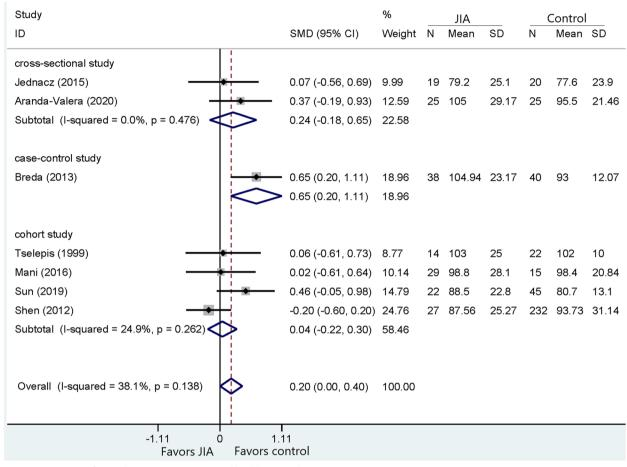


Fig. 9 Comparison of LDL-C between JIA patients and healthy controls

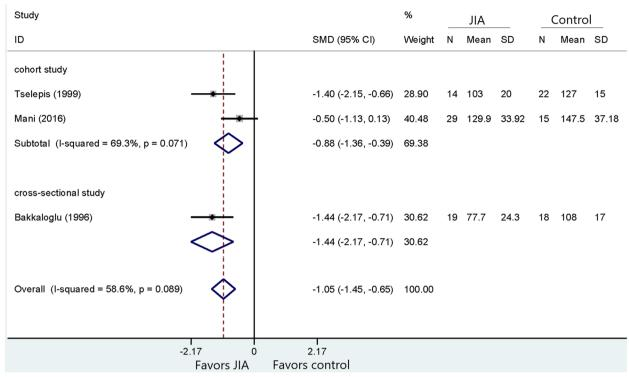


Fig. 10 Comparison of Apo-A1 between JIA and healthy controls

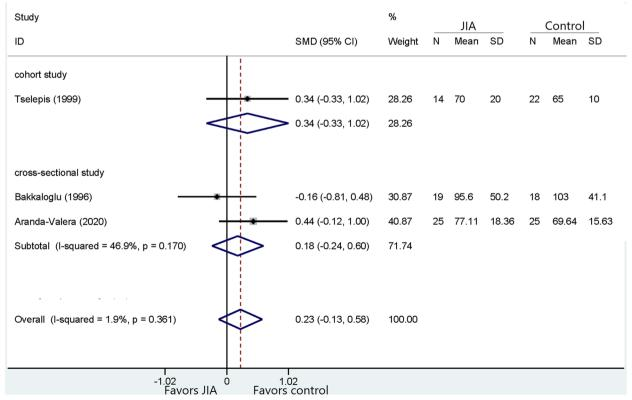


Fig. 11 Comparison of Apo-B between JIA and healthy controls




Fig. 12 Sensitivity analysis of serum lipids in JIA and healthy controls

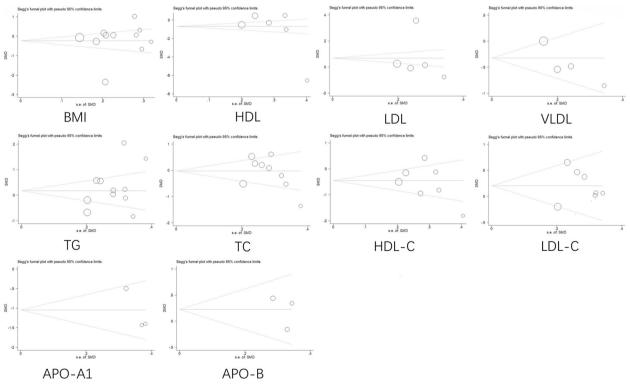


Fig. 13 Begg's funnel plot with pseudo 95% confidence limits

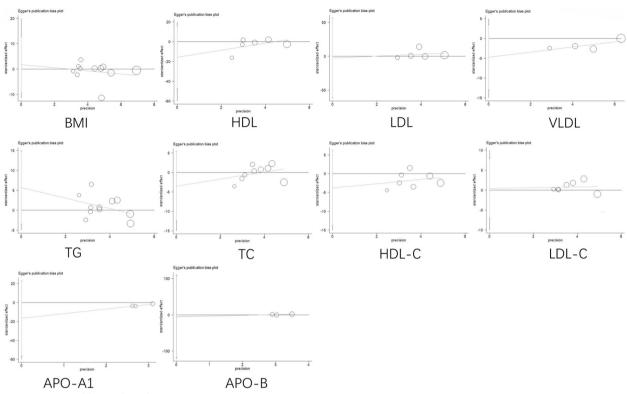


Fig. 14 Egger's publication bias plot